

# GARAGE DOORS RESIDENTIAL BROCHURE





WELL DESIGNED EASY TO CUSTOMIZE QUICK TO INSTALL









# A door for every style!

#### Thickness and insulation




1 % Doors (R-12 Insulation): A more economical option, suitable for garages requiring less insulation.

1 3/4 Doors (R-16 Insulation): More popular, perfectly designed for Canadian winters.

Fully Glazed 1 3/4 Doors: Panoramic (Without Insulation).

#### **Coating materials**



Standard Galvanized Steel (26 ga): The most popular and robust and choice.

Aluminum (23 ga): Known for its lightweight properties.

Heavy-Duty Galvanized Steel (20 ga): Sturdy steel option for a smooth finish (Quantum). Aluminum for Fully Glazed Doors.




10 Standard Colors.

Custom Colors: Additional charges apply.

#### **Choice of style**

#### **Minimalist**



Texture (Woodgrain) Smooth (Quantum)

#### With grooves



Thin (Urban | Urban MR)

#### With embossing



Traditional (Classic / Premium) Wide (Grooved | Multi-groove MG) Vertical lines (Vermont / New Hampshire)

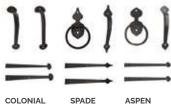
#### Overlay / Moulding



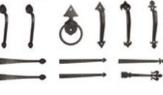
Overlay (Overlays collection) Moulding (Heritage)



**Decorative Hardware** Available on all embossed models.









#### **MODERN**

Our modern-style garage doors embody a minimalist design that imparts a current and sleek look. They stand as the top choice for homeowners with contemporary houses seeking refined aesthetics.

See pages 4 to 11.

#### **TRADITIONAL**

Our traditional-style garage doors embody a classic and timeless design. They represent the perfect choice for homeowners seeking timeless elegance.

See pages 12 to 17.



# Illustrated model: Premium Select XL

#### **CARRIAGE HOUSE**

Our carriage-style garage doors display a rustic and warm design. They are the perfect choice for homeowners seeking authentic and natural charm.

See pages 18 to 23.

#### **PANORAMIC**

Our fully glazed garage doors maximize the influx of natural light, resulting in a bright and welcoming interior. They are the preferred choice for homeowners seeking a chic design with a high-end finish.

See pages 24-25.

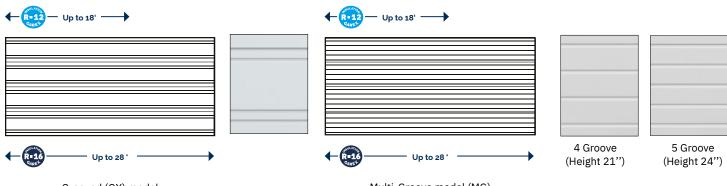




# **Grooved series**

Discover our Grooved series. Its distinctive feature lies in its wide grooves, offering a modern and sleek aesthetic. For architecture enthusiasts, this series will appeal to you with its linear aspect and sobriety.


# Baked paint (2 layers) Primer Galvanization Steel\* Galvanization Primer



Grooved (GX) model

Multi-Groove model (MG)


# Discover your style





Illustrated model: Grooved GX

#### **Color chart**







#### **Technical information**

Panel height	18*, 21 and 24 inches (45, 53 and 60 cm)
Panel width	1 %": Up to 18 feet (5,48 m) 1 ¾": Up to 28 feet (8,53 m)
Door Thickness	1 %" (34,93 mm) / RSI 2,11 (R-12) 1 ¾" (44,45 mm) / RSI 2,81 (R-16)
Windows	1 %": Standard injected frame (1520 or 1542)
	1 3/4": Standard injected frame (24x12 or 40x13)
Metal Thickness	26 ga Steel : 0,47 mm (0,0185 in) 23 ga Aluminum : 0,61 mm (0,024 in)
Insulation	High-density polyurethane meeting the highest environmental standards.
End Block	Made of 100% recycled materials - A Garex exclusivity.
Coating	Baked Polyester (2 layers)
Texture	Woodgrain

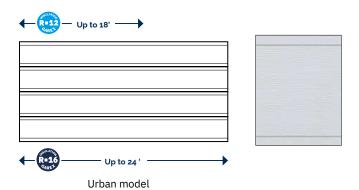


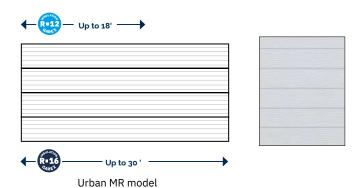
# **Urban series**

Discover our Urban series. With its subtle embossing and fine lines, these doors perfectly embody the aesthetics of contemporary design. No matter your project, let yourself be captivated by their elegant and sophisticated look, bringing an incomparable touch of modernity to your home.




\*For aluminum coating, chromate pretreatment is used instead of galvanization.





#### Discover your style







Illustrated model: Urban MR

#### **Color chart**

#### **Galvanized Steel**





Dark Oak











Commerical





Slate **Aluminum** 





**GENTEK**® Available in the color of your choice. \*Additional charges apply.

Iron Ore

### **Technical information**

Panel height 18, 21 and 24 inches (45, 53 and 60 cm) 1 %": Up to 18 feet (5,48 m) Panel width 1 3/4": Up to 24 and 30 feet (7,32 m and 9,14 m) 1 3/8" (34,93 mm) / RSI 2,11 (R-12) **Door Thickness** 1 3/4" (44,45 mm) / RSI 2,81 (R-16) 1 3/4": Standard injected frame (1520 or 1542) Windows

1 3/4": Standard injected frame (24x12 or 40x13)

26 ga Steel : 0,47 mm (0,0185 in) Metal Thickness 23 ga Aluminum: 0,61 mm (0,024 in) High-density polyurethane meeting the highest Insulation

environmental standards. Made of 100% recycled materials -End Block A Garex exclusivity.

Coating Baked Polyester (2 layers) Woodgrain Texture



# Woodgrain

Discover our Woodgrain model. With a finish that evokes the authenticity of wood, it offers a modern and uniform aesthetic that will charm all design enthusiasts. Whatever your style, the simple elegance of this model will surely delight you.

#### COATING


Baked paint (2 layers)

Primer Galvanization **Steel\*** Galvanization Primer



\*For aluminum coating, chromate pretreatment is used instead of galvanization.







## Discover your style









#### **Color chart**

#### **Galvanized Steel**























Black








## **Technical information**

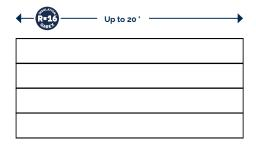
Panel height	18, 21 and 24 inches (45, 53 and 60 cm)
Panel width	1 3/4": Up to 18 feet (5,48 m) 1 3/4": Up to 24 feet (7,32 m)
Door Thickness	1 3/8" (34,93 mm) / RSI 2,11 (R-12) 1 3/4" (44,45 mm) / RSI 2,81 (R-16)
Windows	1 %": Standard injected frame (1520 or 1542)
	1 ¾": Standard injected frame (24x12 or 40x13)
Metal Thickness	26 ga Steel : 0,47 mm (0,0185 in) 23 ga Aluminum : 0,61 mm (0,024 in)
Insulation	High-density polyurethane meeting the highest environmental standards.
End Block	Made of 100% recycled materials - A Garex exclusivity.
Coating	Baked Polyester (2 layers)
Texture	Woodgrain



# Quantum


Discover our Quantum model. With its smooth finish and absence of grooves, this model embodies the perfect marriage between minimalism and elegance. Made from 20ga steel, it provides the structure with increased strength and rigidity. Designed for modern and contemporary-style homes, the Quantum model is sure to satisfy architecture and design enthusiasts.







# Discover your style









#### **Color chart**

#### Galvanized Steel (20 ga)





**GENTEK**.

Available in the color of your choice.

'Additional charges apply.

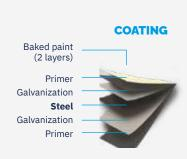
## **Technical information**

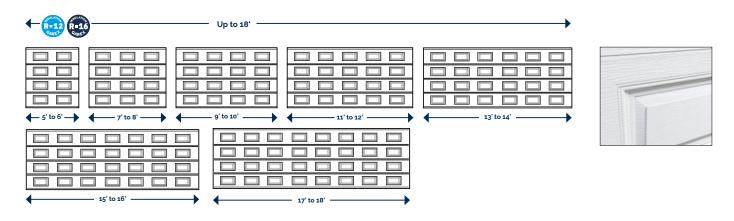
Panel height	18, 21 and 24 inches (45, 53 and 60 cm)
Panel width	Up to 20 feet (9,14 m)
Door Thickness	1 ¾" (44,45 mm) / RSI 2,81 (R-16)
Windows	Standard injected frame (24x12 or 40x13)
Metal Thickness	20 ga Steel : 0,47 mm (0,0185 in)
Insulation	High-density polyurethane meeting the highest environmental standards.
End Block	Made of 100% recycled materials - A Garex exclusivity.
Coating	Baked Polyester (2 layers)
Texture	Smooth



# Classic

Discover our Classic model. With its delicately enhanced embossing and fine grooves, it embodies a timeless traditional design. Ideal for a variety of projects, it seamlessly combines quality and affordability without compromise.





#### Discover your style







#### **Color chart**

#### **Galvanized Steel**







Pure White (138) Black White



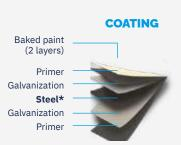
## **Technical information**

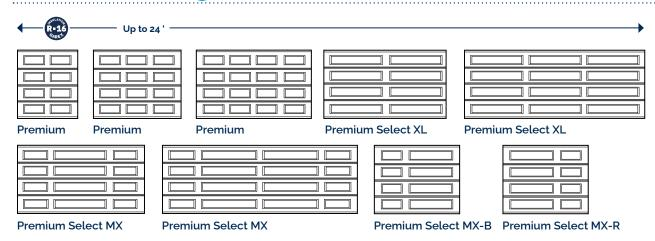
Panel height	18, 21 and 24 inches (45, 53 and 60 cm)
Panel width	1 3/4": Up to 18 feet (5,48 m) 1 3/4": Up to 24 feet (9,14 m)
Door Thickness	1 3/4" (34,925 mm) / RSI 2,11 (R-12) 1 3/4" (44,45 mm) / RSI 2,81 (R-16)
Windows	1520 Standard injected frame (Available inserts)
Metal Thickness	26 ga Steel : 0,47 mm (0,0185 in) 23 ga Aluminum : 0,61 mm (0,024 in)
Insulation	High-density polyurethane meeting the highest environmental standards.
End Block	Made of 100% recycled materials - A Garex exclusivity.
Coating	Baked Polyester (2 layers)
Texture	Woodgrain



# **Premium series**

Discover our Premium series. Very popular on the market, it embodies a classic, timeless style. With its embossed pattern enhanced by two fine grooves, this series is customizable to your preferences. Without doubt, it will add a touch of charm and elegance to your home.





### Discover your style







Illustrated model: Premium

#### **Color chart**

#### **Galvanized Steel**



















Black



Slate



#### **Technical information**

Panel height	18, 21 and 24 inches (45, 53 and 60 cm)
Panel width	Premium/Select XL: 3 to 24 feet (0.91 m to 7.32 m)
	Select MX-B/MX-R: 7 to 9 feet (2.13 m to 2.74 m)
	Select MX: 9 to 24 feet (2.74 m to 7.32 m)
Door Thickness	1 ¾" (44,45 mm) / RSI 2,81 (R-16)
Windows	Premium: 24x12 Standard injected frame
	Select XL: 40x13 Standard injected frame
Metal Thickness	26 ga Steel : 0,47 mm (0,0185 in) 23 ga Aluminum : 0,61 mm (0,024 in)
Insulation	High-density polyurethane meeting the highest environmental standards.
End Block	Made of 100% recycled materials - A Garex exclusivity.
Coating	Baked Polyester (2 layers)
Texture	Woodgrain

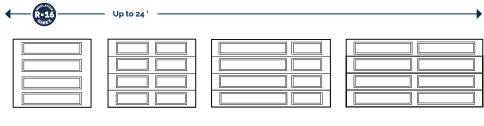


# Heritage

Discover our Heritage model. This model stands out with its customizable oversized moulding, specially designed to add a distinctive architectural touch to your property. It embodies both sobriety and elegance, making it a must-have choice for those seeking a stylish garage door with an ancestral look.

# Baked paint (2 layers) Primer Galvanization Steel\* Galvanization Primer

\*For aluminum coating, chromate pretreatment is used instead of galvanization.







#### Discover your style







9 ft. door width with 6 ft. applied moulding.

#### **Color chart**

#### **Galvanized Steel**









Dark Oak







Pebble Sable





#### **Technical information**

Panel height Panel width

Door Thickness

Metal Thickness

Insulation

Texture

End Block Coating

18, 21 and 24 inches (45, 53 and 60 cm)

4 to 24 feet (1,21 m to 7,32 m)

1 3/4" (44,45 mm) / RSI 2,81 (R-16) 26 ga Steel: 0,47 mm (0,0185 in)

High-density polyurethane meeting the highest environmental standards.

Made of 100% recycled materials -A Garex exclusivity.

Baked Polyester (2 layers)

Woodgrain





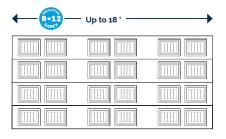


# **New Hampshire**

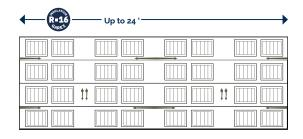
Discover our New Hampshire model. With its vertical lines and well-thought-out spacing between embossing, it offers the possibility to incorporate refined double windows, adding a touch of light and style to your space. Let yourself be charmed by its unique and warm character, which will undoubtedly bring a rustic and authentic ambiance to your home.



\*For aluminum coating, chromate pretreatment is used instead of galvanization.










#### Discover your style











#### **Color chart**

#### **Galvanized Steel**






Dark Oak






Commerical



Iron Ore





Black



Slate

White



#### **Technical information**

Panel height

**Door Thickness** 

Panel width

Windows

Metal Thickness

Insulation

**End Block** 

Coating Texture 18, 21 and 24 inches (45, 53 and 60 cm)

1 %": 5 to 18 feet (1,52 m to 5,48 m) 1 3/4": 4 to 24 feet (1,22 m to 7,32 m)

1 3/8" (34,925 mm) / RSI 2,11 (R-12) 1 3/4" (44,45 mm) / RSI 2,81 (R-16)

1 %": 1542 Standard injected frame (Available inserts)

1 3/4": 40x13 Standard injected frame

26 ga Steel: 0,47 mm (0,0185 in) 23 ga Aluminum : 0,61 mm (0,024 in)

High-density polyurethane meeting the

highest environmental standards. Made of 100% recycled materials -

A Garex exclusivity. Baked Polyester (2 layers)

Woodgrain

19



# Vermont

Discover our Vermont model. Inspired by the charm of New Hampshire, it features an elegant and regular embossing pattern, perfect for accommodating single windows. Its clean and symmetrical design will undoubtedly add a unique character to your home.

# Baked paint (2 layers) Primer Galvanization Steel\* Galvanization Primer









### Discover your style







#### **Color chart**

#### **Galvanized Steel**





Dark Oak























Iron Ore

#### **Technical information**

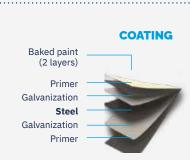
Panel height	18, 21 and 24 inches (45, 53 and 60 cm)
Panel width	1 %": 5 to 18 feet (1,52 m to 5,48 m) 1 %": 4 to 24 feet (1,22 m to 7,32 m)
Door Thickness	1 ¾" (34,925 mm) / RSI 2,11 (R-12) 1 ¾" (44,45 mm) / RSI 2,81 (R-16)
Windows	1 %": 1542 Standard injected frame (Available inserts)
	1 ¾": 19x13 Standard injected frame
Metal Thickness	26 ga Steel : 0,47 mm (0,0185 in) 23 ga Aluminum : 0,61 mm (0,024 in)
Insulation	High-density polyurethane meeting the highest environmental standards.
End Block	Made of 100% recycled materials - A Garex exclusivity.
Coating	Baked Polyester (2 layers)
Texture	Woodgrain

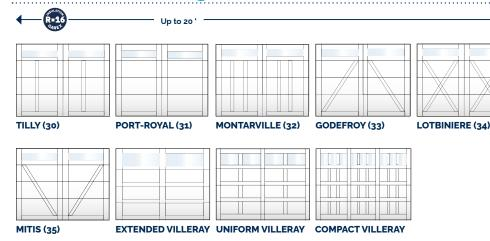
21



# **Overlays Collection**

Discover our Overlays collection. With its multitude of decorative board options, these doors will undoubtedly bring a rustic touch to your home. With the option to customize the color of the boards, you can unleash your imagination or simply go with a color match for a more elegant and warm style. Whatever your choice, we have the perfect option for you.








POSSIBILITY OF HAVING A DIFFERENT COLOR FOR THE DOOR AND THE PLANKS OR PAINTED TO MATCH.

#### Discover your style









Illustrated model: Extended Villeray

#### **Color chart**

#### **Galvanized Steel**











Slate









Dark Oak

Commerical

Iron Ore

Black



**JENTEK**® Available in the color of your choice. \*Additional charges apply.

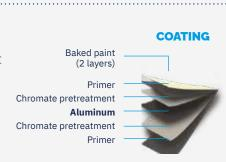
#### **Technical information**

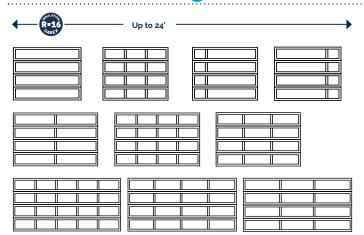
Panel height 18, 21 and 24 inches (45, 53 and 60 cm) Panel width 4 to 20 feet (1.22 m to 6,1 m) Board width 3  $^{1/2}$  " and 5  $^{1/2}$  " (8,89 cm and 13,97 cm) 1 3/4" (44,45 mm) / RSI 2,81 (R-16) **Door Thickness** Metal Thickness 26 ga Steel: 0,47 mm (0,0185 in) High-density polyurethane meeting the Insulation highest environmental standards. Made of 100% recycled materials -**End Block** A Garex exclusivity. Coating Baked Polyester (2 layers) Texture Woodgrain



# **Panoramic**

Discover our Panoramic door. With its fully glazed surface, it captures the natural light to create a pleasant and bright interior. It is the ideal choice for homeowners seeking a refined, minimalist, and sleek aesthetic. Please note that this door is not insulated.





The placement of vertical mullions and the height of the glass sections can be adjusted to suit the desired architectural look.

## Discover your style









#### **Color chart**

#### **Aluminum**







Black

Clear Anodized

**GENTEK**®



Available in the color of your choice. 'Additional charges apply.

#### **Technical information**

Panel height	Variable
Panel width	8 to 24 feet (2,44 m to 7,32 m)
Door Thickness	1 ¾" (44,45 mm)
Metal Thickness	Aluminum (6063 T5 alloy) 0,068 po / 1,73 mm
Insulation	Not insulated
Mullion width	1,6" (40,63 mm)
Texture	Smooth

## WINDOWS TO SUIT YOUR HOME

# Available Thermos 24" x 12" OR 40" x 13" 4 SQUARES HEAD SUNBURST 4 SQUARES DIAMOND

**I GENTEK.**Available in the color of your choice.

'Additional charges apply.

Also available in white, brass and pweter.

Several configurations of shapes and types of bar designs such as georgian, rectangular and tubular are available.

#### Available Inserts (for 1520 and 1542 windows)

CLASSIC AND VERMONT (1520) 20" x 14"

STANDARD 8 SQUARES

CONTOUR



ARQUE

#### NEW HAMPSHIRE (1542) 43" x 16"



## **GLASS SPECIFICATIONS**


#### **GLASSES MAXIMAL WIDTH**

3 MM (STANDARD) | 33" TO 50" (838,2 MM TO 1270 MM)

4 MM | 48" TO 65" (1219,2 MM TO 1651 MM)

5 MM | UP TO 128" (3251 MM)

6 MM | 18" TO 100" (457,2 MM TO 2540 MM)



#### **TYPES OF GLASS**







#### TRIPLE CLEAR





TRIPLE BRONZE

POLYCARBONATE (16MM)
(Option available for panoramic door only)

# **GLASS SELECTION**



**CLEAR** 



**GRAY** 



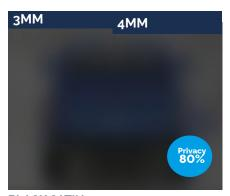
**BRONZE** 




**PIN HEAD** 



SATIN / FROSTED



**BLACK SATIN** 



**DARK TINTED** 



**GLUE CHIP** 



GRAY



**MIRROPANE GRAY** 



**BRONZE** 



**SUPERGRAY**\*(Available in tempered glass only)

## **WEATHER SEALS**

Weather seals are essential to maintain the energy efficiency and durability of your garage door. They prevent air infiltration and preserve heat, thereby reducing energy costs.









SLATE

**COMMERCIAL BROWN** 

**IRON ORE** 

BLACK

**PVC** 



Protect your space from the elements by choosing suitable weather seals.



**■** GENTEK<sub>∗</sub>

Available in the color of your choice.

\*Additional charges apply.

# **OPERATORS**

Whether you're looking for a quiet, smartphone-connected garage door opener, one with lighting, or any other features, we have a wide inventory of garage door openers to meet your needs.







## **ELEVATION TYPES**

Whatever the configuration of the space available to install the operating mechanism, we have the right system for your environment. Additional options are also available.



**STANDARD** 









**SLOPED ROOF** 

**HIGH LIFT** 

**LOW HEADROOM** 

**FULL VERTICAL LIFT** 



# Garex: Innovation at the heart of excellence

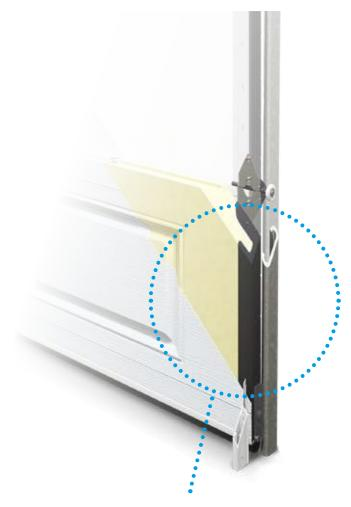
#### **Composite end blocks**

Exclusive to Garex, our garage doors are designed with composite end blocks made from 100% recycled materials, **ensuring mildew** and moisture resistance while offering a true thermal break. The ability to design and manufacture these end blocks according to a precise profile allows for the integration of a groove, promoting a better bond between the end block and the expanded polyurethane while maximizing the contact surface between the cladding and the insulation.

Our composite end blocks are just one of the ways we're committed to providing you with durable, sturdy doors for many years to come.

# Recognized by the industry

As soon as they were introduced to the market in 2015, our end blocks attracted a lot of attention. The Contech Building jury, a leading figure in the construction industry, selected our product as one of its top 5 favorites out of the 25 innovations presented. This recognition attests to our commitment to excellence and our determination to offer unmatched quality products.



Composite end blocks, exclusive to Garex.













#### Well designed

The starting point for good design is the choice of materials. Metals are first extracted from Canadian mines, then transformed into coils before being delivered to our factories to manufacture panel coverings.

In our two production facilities, we have presses that enable us to create a variety of panel designs from which our customers can make their selection. Each panel is then reinforced, assembled, and sealed using our exclusive Garex composite end blocks. Finally, the panels are injected with polyurethane to ensure optimal insulation and structural rigidity.

#### **Easy to customize**

Our customers can not only choose the size and color of their garage door, but also customize many other aspects, such as the windows, by choosing window designs patterns, layout and type of glass.

#### **Quick to install**

To ensure the most efficient installation, each garage door is delivered with premium tracks, custom-designed springs, the necessary installation hardware, and weatherstripping specially adapted to the model you've chosen.





# A GARAGE DOOR FOR EVERY STYLE



# GARAGE DOOR MANUFACTURER PERFORMANCE MADE SIMPLE

#### PERFORMANCE MADE SIMPL

#### **QUEBEC**

610, Principale St Val-Alain (QC) GOS 3H0

#### **MONTREAL**

10020, Mirabeau St Anjou (QC) H1J 1T6

#### **NEW-BRUNSWICK**

62, Saint-André Rd Saint-André (NB) E3Y 3S9

**T.** 1 800 748-3317 **F.** 1 877 744-3443 info@garex.ca

# VISUALIZE YOUR GARAGE DOOR WITH OUR DESIGN CENTER









FOLLOW US!